SELF-STORAGE PROJECTS











SELF-STORAGE SOLUTIONS

Self-storage businesses choose Mueller. From climate-controlled facilities to boat and RV storage, we offer a wide range of solutions. Mueller designs and manufactures the units to exact specifications and offers warranties to ensure years of reliability and peace of mind. They feature pre-cut, pre-marked steel frames and durable steel panels.

- Designed in-house
- In-house manufacturing and quality control
- Pre-cut, pre-marked, easy-to-assemble steel frame
- Custom trim designs
- Roll-up doors made by Mueller
- Designer colors for panels, trim and Roll-up doors
- Variety of accessories & components
- On-site delivery











ROLL-UP DOORS MADELLER



Everything You Want in a Metal Roll-Up Door

- **Durable Construction**
- Quiet Operation
- Easy Installation
- Long-Lasting Performance

Select from a wide range of sizes and designer colors to complement your Mueller Mini-Storage projects.

Here's why you should choose a Mueller Roll-Up Door

- Tension Tube for even distribution of spring torque, providing longer life & less down sag.
- Larger Springs for durability and long-lasting performance.
- Dual Cam Tension Support Bracket provides easier spring adjustment.
- Bearings mounted from the inside out to provide fail safe conditions.
- Stronger Bottom Bar galvanized steel bottom bar with a built-in stop plate, enhancing rigidity and strength.
- Stronger Curtain available in many colors.
- Deeper Guide Up to 3.5" deep, heavy duty galvanized steel.
- Wind Certified Options Available.



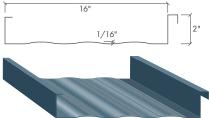
PANEL PROFILES AND COLORS

Our premium steel building panels offer incredible versatility, durability and beauty, making them a great solution for commercial applications. With bold profiles and many color choices to choose from, you can get the look you desire while achieving outstanding structural performance.

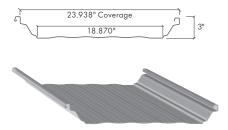
Mueller Panel Benefits:

- Up to a 40-Year Limited Paint Warranty
- Hail Resistant Underwriters Laboratories Class-4 Rating
- Wind and Fire Resistant
- Commercial Grade Steel


MLK PANEL

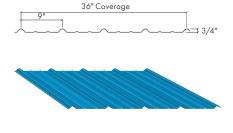


MTL PANEL

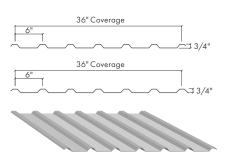


& PBR PANELS

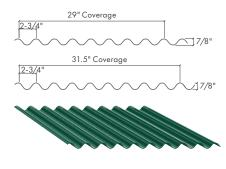




& PBU PANELS




CORR & CPB PANELS



Galvalume Plus[‡] Bright White™ Smokey Pewter Twilight Gray











High Gloss White











Gold





Light Stone







Desert Tan











COMPONENTS BY MUELLER

The basic structure of a Mueller steel building is made up of components. Mueller has intense quality control measures that provide consistency and durability in all of our steel products. Our top priority is quality products along with customer satisfaction. Explore all of our steel building components, such as beams, purlins and square tubing, and find out more about our wide range of accessories, including trim for your building along with metal roll-up doors, walk doors, windows, insulation, vents and screws.

Many Accessories Available in a Variety of Colors!

- 1. Peak sheet or ridge roll
- 2. Corner box
- 3. Rake trim
- 4. Door head trim
- 5. Roll-up door
- 6. Jamb trim

- 7. Corner trim
- 8. Downspout
- 9. Gutter or eave trim



Self-Storage Building & Components

- Purlin and framing components
- Partitions, sheeting, hallways, and trim
- Roll-up doors made by Mueller

- Pre-punched base channel, angle and clips
- Walk doors, insulation, and other accessories
- Galvanized frame available











Pre-cut,
Pre-marked,
Easy-to-assemble
Steel Frame

MUELLER MADE ROLL-UP DOORS

CALL: 877-2-MUELLER (877-268-3553)

CLICK: MUELLERINC.COM

COME BY: OUR CONVENIENT LOCATIONS





